ROCKY REACH CENTRAL MAINTENANCE Chelan County PUD Commission Meeting August 5, 2019



Why We Are Here

Project Update:

- 1. Previous Decisions
- 2. RR Central Maintenance Program Overview
- 3. Schedule
- 4. Cost Summary
- 5. Phase 1 Construction

For your information, no Commission action is requested today

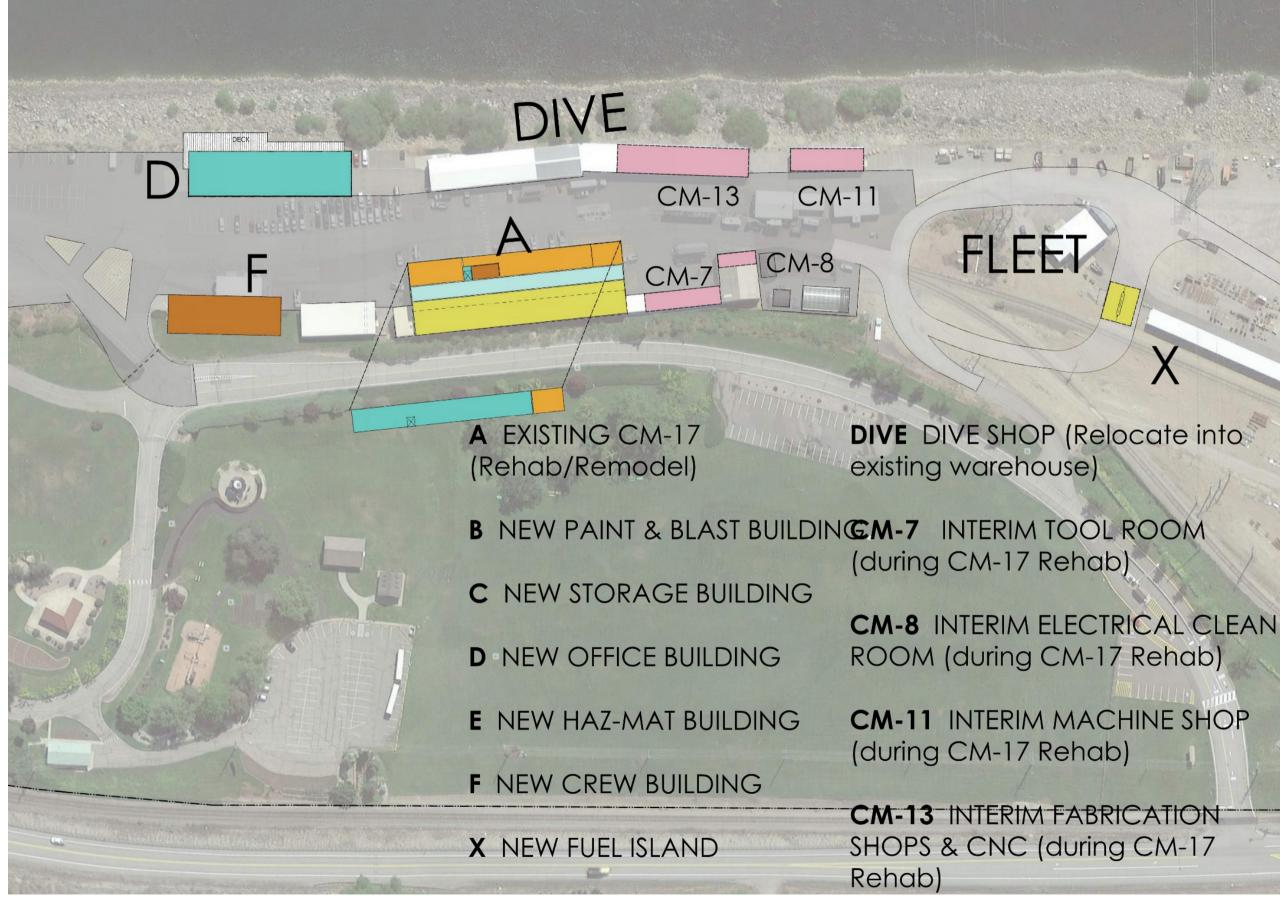


Previous Board Actions

- October 19, 2018, the Board approved moving forward with allocation of funds for the Rock Island and Rocky Reach Hydro operations improvement projects.
- February 4, 2019, the Board approved a resolution to enter into a second contract with Lydig Construction for the Support Facility Construction at Rocky Reach.



Central Maintenance Program October 16 2017





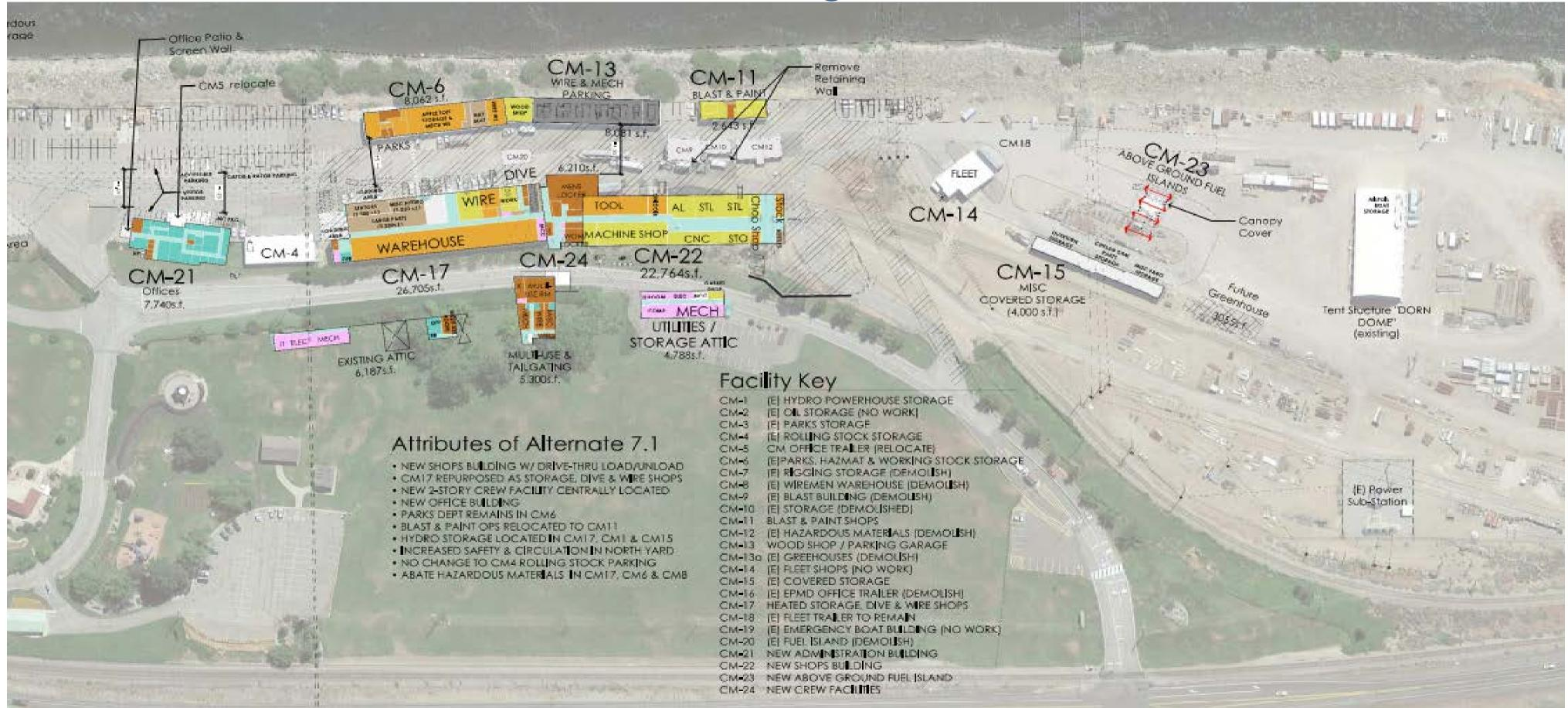
Existing Tent Structure

B

BLDG C

FULFILLI

Central Maintenance Current Program





Project Schedule

	2019											2020												
ACTIVITY	JAN	FEB	MAR	APR	MAY	JUNE	JULY	AUG	SEPT	ОСТ	NOV	DEC	JAN	FEB	MAR	APR	MAY	JUNE	JULY	AUG	SEPT C) DCT	NOV	DEC
PHASE 1 CENTRAL MAINTENANCE EARLY SITE WORK PACKAGE FUEL ISLAND							Phase 1 Bid																	
CENTRAL MAINTENANCE BUILDING DESIGN							30% Design Estimate			60% Design Estimate					Phase 2 Bid									
PAHSE 2 CENTRAL MAINTENANCE STRUCTURES THROUGH 2021																								





LYDIG

Existing Program



Phase 1 Complete





Schedule:

CM4

CM6

CM17

CM13

Dec 2019 Phase 1 - Fuel Island Complete

CM3

CM5

and of

Phase 1 - CM Buildings & Fuel Island Demolished

Phase 1 - Utilities complete (if weather permits) potentially late December

March 2020 CM Trailer relocation

Phase 2 Complete



CM3 CM CM21 CM4 CM5 CM6

Schedule:

June 2020 - June 2021

Phase 2b - Construct Crew Facilities "The Knuckle"

Begins immediately upon Shop building foundation completion and primary steel frame at north is complete (including mezzanine)

Project Cost Summary

Rocky Reach Central Maintenance Facility Project

Total Project Budget

Spent to Date (Phase 1 & 2 Design and Internal Labor Costs)

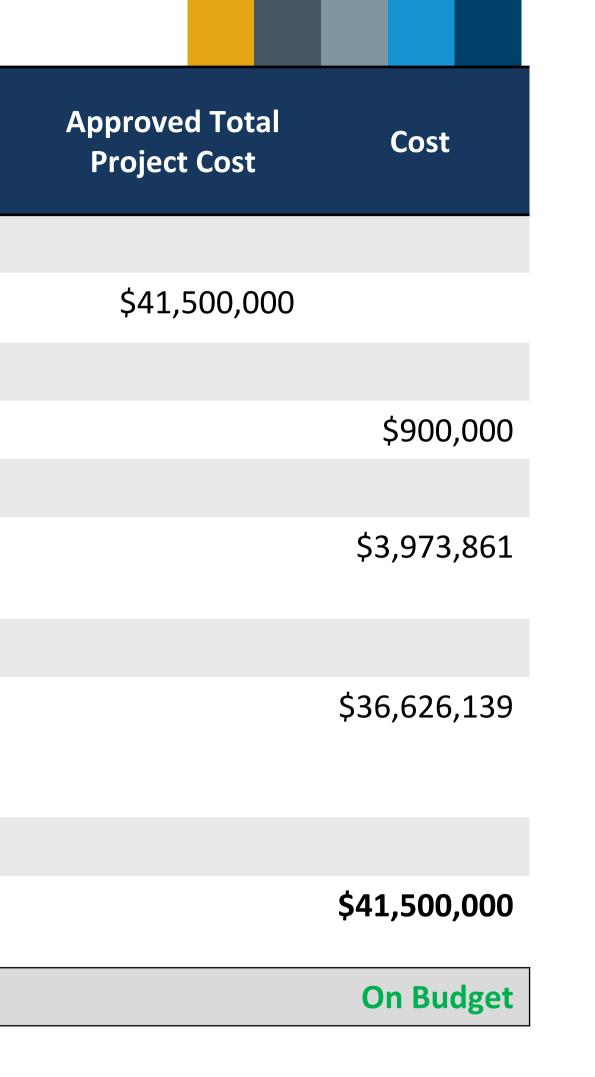
Phase 1 Construction – Early Site Work and Demolition Costs

Phase 2 Design and Construction – Structures Package Pre Design Estimate (New buildings and rehabilitation of existing buildings)

Total Cost


Project Total Forecast





Next Steps

- Provide additional information requested.
- Return August 19, with a resolution for board consideration to issue a Guaranteed Maximum Price (GMP) Amendment to Lydig Construction for the phase 1 early site work and demolition package.



Appendix

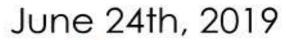
Central Maintenance Renderings



12



Rocky Reach CM Support Facilities - 30% Design Phase (Schematic Design)







Rocky Reach CM Support Facilities - 30% Design Phase (Schematic Design)

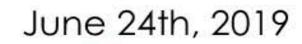
June 24th, 2019







Rocky Reach CM Support Facilities - 30% Design Phase (Schematic Design)







Rocky Reach CM Support Facilities - 30% Design Phase (Schematic Design)

June 24th, 2019

TCF Architecture

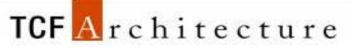


16



Rocky Reach CM Support Facilities - 30% Design Phase (Schematic Design)

June 24th, 2019









Rocky Reach CM Support Facilities - 30% Design Phase (Schematic Design)

June 24th, 2019







Rocky Reach CM Support Facilities - 30% Design Phase (Schematic Design)

June 24th, 2019

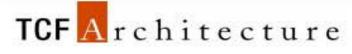






Rocky Reach CM Support Facilities - 30% Design Phase (Schematic Design)

June 24th, 2019









Rocky Reach CM Support Facilities - 30% Design Phase (Schematic Design)

June 24th, 2019







CM24 - Crew Facilities

Rocky Reach CM Support Facilities - 30% Design Phase (Schematic Design)

June 24th, 2019







CM24 - Crew Facilities

Rocky Reach CM Support Facilities - 30% Design Phase (Schematic Design)

June 24th, 2019







CM24 - Crew Facilities

Rocky Reach CM Support Facilities - 30% Design Phase (Schematic Design)

June 24th, 2019





CM17 - Warehouse, Powerhouse Storage, Dive & Wire Shops

Rocky Reach CM Support Facilities - 30% Design Phase (Schematic Design)


June 24th, 2019





CM17 - Warehouse, Powerhouse Storage, Dive & Wire Shops

Rocky Reach CM Support Facilities - 30% Design Phase (Schematic Design)







CM17 - Warehouse, Powerhouse Storage, Dive & Wire Shops

Rocky Reach CM Support Facilities - 30% Design Phase (Schematic Design)

June 24th, 2019

TCF Architecture

CHELAN COUNTY

27