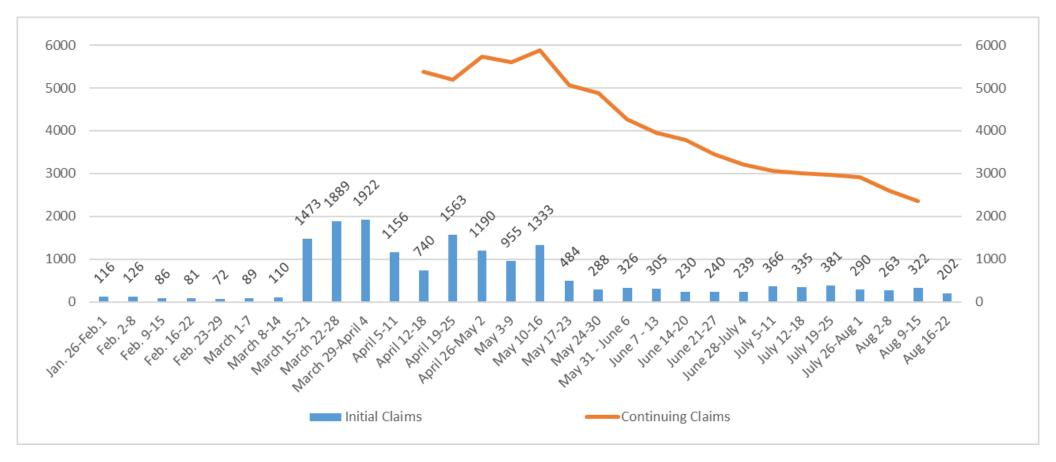
COVID-19 Customer Impacts Update



Kerri Wendell

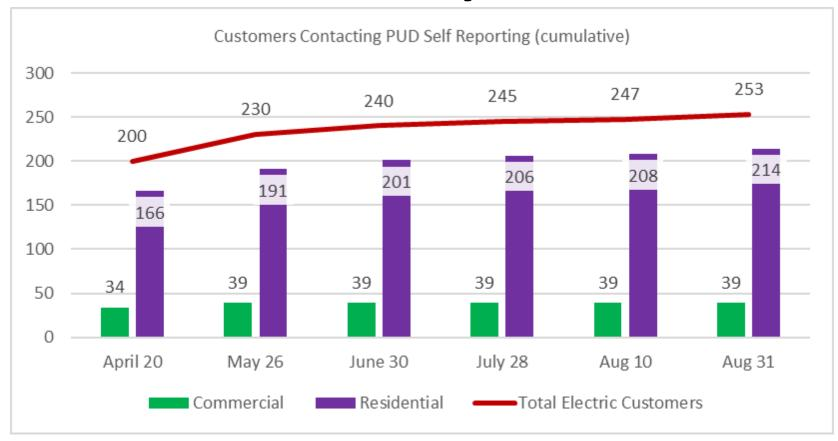
August 31, 2020

Chelan County Unemployment Applications



- Initial claims: initial unemployment claims
- Continued claims: unemployment claims filed by workers who have previously filed an initial unemployment claim and continue to be eligible, does not include initial claims

PUD Customers Affected by COVID (March 16 - August 31)



Customers with Active Payment Arrangements

	<u>April Total</u>	May Total	June Total	<u>July Total</u>	August Total
Residential	0	0	0	0	0
Commercial	0	0	0	0	0



Retail Revenue In Past Due Status

2019 compared to 2020 balance on date noted

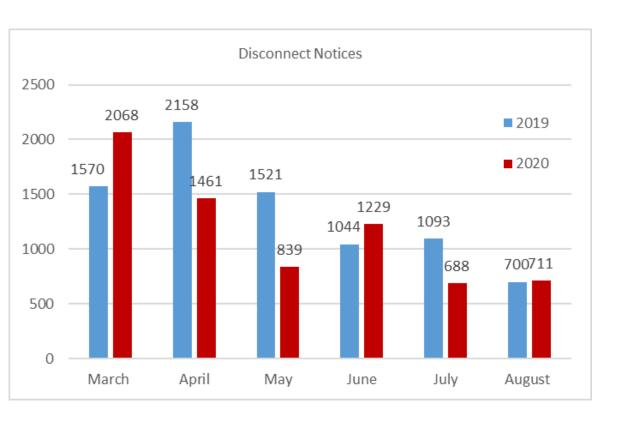






Retail Revenue In Past Due Status

2019 monthly compared to 2020 monthly



Customers with Active Payment Arrangements

TOTALS	<u>April 6</u>	<u>May 6</u>	<u>June 8</u>	<u>July14</u>	<u>Aug 31</u>
Residential	65	28	19	22	15
Commercial	0	0	0	0	1

Customer Data

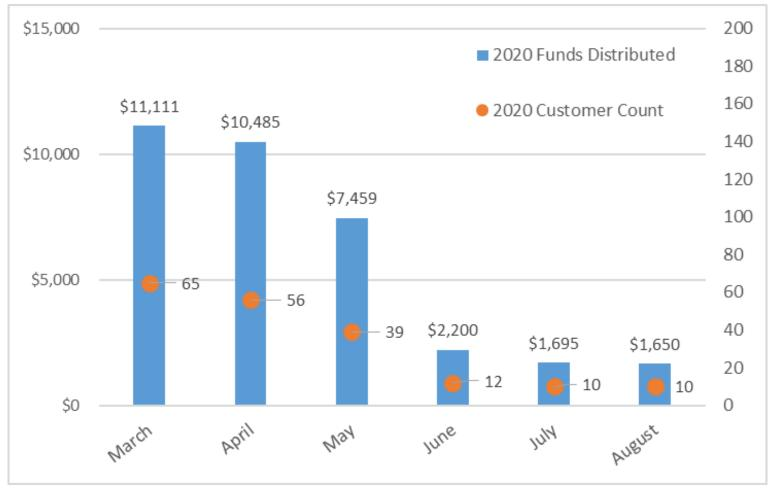
153 Past Due accounts as of 8/31/2020

Residential Count = 138 Customers (reduction of 50 since 8/10)

Commercial Count = 15 Businesses



Helping Hands Distribution



Note:

March of 2019 - 12 customers helped & \$1,800 distributed; April of 2019 - 13 customers helped and \$1,850 distributed May of 2019 - 12 customers helped & \$1,950 distributed; June of 2019 - 8 customer helped and \$1,010 distributed July of 2019 - 14 customers helped & \$1,900 distributed; August 2019 - 15 customers helped and \$2020 distributed

Average Distribution of Helping Hands = \$178

Customer Contributions To Helping Hands since March = \$18,000

Balance Remaining of Helping Hands = \$69,000

